Schedule, Procedures, and Recommendations

For Receiving Degrees in the 2022 and 2023 Academic Years

from Prince of Songkla University As of August 22, 2024

To ensure a smooth commencement ceremony for the 2022 and 2023 academic years of Prince of Songkla University from September 18 to 21, 2024, the Subcommittee on Ceremonies provides the following schedule, procedures, and recommendations for graduates of all degree levels:

1. Reporting and Rehearsals for the Commencement Ceremony

This year's rehearsals will be divided by campus, especially for undergraduate graduates, as follows:

Campus	Reporting Date	Minor Rehearsal	Major Rehearsal	Commencement Ceremony Date
Hat Yai (excluding	September 16, 2024,		September 17, 2024, <u>at</u>	September 18 and 19,
Faculty of	<u>Hat Yai Campus</u>		the International	2024, see details in
Science)			Conference Center	Tables 1-3
Faculty of	September	18, 2024	September 19, 2024	September 20, 2024,
Science, Hat Yai	<u>Hat Yai C</u>	ampus	(morning) , Hat Yai	see details in Tables
			Campus	1-3
Phuket	September	17, 2024,	September 18, 2024,	
Surat Thani	<u>Respective</u>	<u>campus</u>	R <u>espective campus</u>	
Faculty of Science	September 18, 2024,		September 19, 2024,	
and Technology,	<u>Pattani C</u>	ampus	<u>Pattani Campus</u>	
Pattani				
<u>Graduate School,</u>	September	19, 2024	September 19, 2024	
specifically for	(morning),	Hat Yai	(afternoon), Hat Yai	
Faculty of	Camp	ous	Campus	
Science, Hat Yai;				
Faculty of Science				
and Technology,				
Pattani; Phuket;				
Surat Thani				
Trang	September	18, 2024,	September 19, 2024,	
	<u>Trang Ca</u>	ampus	Trang Campus	

Pattani (excluding	September 19, 2024,	September 20, 2024,	September 21, 2024,
Faculty of Science	<u>Pattani Campus</u>	<u>Pattani Campus</u>	see details in Tables
and Technology)			1-3
<u>Graduate School,</u>	September 20, 2024	September 20, 2024	
specifically for	(morning), Hat Yai	(afternoon), Hat Yai	
Trang and Pattani	Campus	Campus	
(excluding Faculty			
of Science and			
Technology)			

The date, time, and location of reporting and rehearsals for the Phuket, Surat Thani, Trang, and Pattani campuses will be determined by the respective campus subcommittees. Reporting and rehearsals at the Hat Yai campus will be determined by the central ceremony subcommittee <u>(see additional documents 4 for the schedule)</u>.

2. Guidelines for Major Rehearsal Day

As major rehearsals are held separately, each campus will provide specific information on the date, time, and location in additional documents. The general guidelines are as follows:

2.1 Attire: Wear the academic gown as on the ceremony day.

2.2 Do not bring any items or communication devices into the rehearsal room, except for an ID card, car keys, and room keys, Please keep the items with you in a manner that does not interfere with your rehearsal, such as storing them in your shirt pocket, pants pocket, or skirt pocket.

2.3 Follow the rehearsal procedures for receiving the degree and any additional guidelines that may be announced later.

2.4 Graduates who miss the major rehearsal will be disqualified from attending the commencement Ceremony. Graduates <u>who must miss the major rehearsal</u> should submit a written request to the university before August 31, 2024, and must receive approval. (Please contact the Education and Innovative Learning Academy for document submission.)

2.5 Graduates must wear a face mask throughout the rehearsal, except when permitted by the subcommittee.

3. Procedures on the Commencement Ceremony Day

3.1 <u>Date and Time</u>: Wednesday, September 18 to Saturday, September 21, 2024 (see schedule in Table 1).

3.2 <u>Venue</u>: 60th Anniversary of His Majesty the King's Accession to the Throne International Convention Center, Prince of Songkla University.

3.3 Procedures for Graduates:

3.3.1 <u>Attire</u>: Wear the academic gown as specified (see Section 5).

3.3.2 Do not bring any items or communication devices into the ceremony hall, except for an ID card and a banknote not exceeding 100 baht, kept securely in your pocket. <u>Confiscated prohibited items will not be returned.</u>

3.3.3 Follow the steps **(Table 2)** and procedures for receiving the degree as specified (Section 6) and any additional guidelines that may be announced later.

3.3.4 Graduates arriving late will be disqualified from attending the Commencement Ceremony Day.

3.3.5 Graduates must wear a face mask as provided by the subcommittee at all times during the ceremony.

4. COVID-19 Screening Procedures

Graduates testing positive in either test will not be allowed to participate in rehearsals or the ceremony but may request to receive their degree with the graduates of the 2024 academic year. Additionally, body temperature checks will be conducted before entering the ceremony hall. Graduates with a temperature above 37.5 degrees Celsius will undergo further screening. The screening time for COVID-19 (Coronavirus 2019) testing is detailed in the schedule available at the following link: <u>https://link.psu.th/vZvbEC</u> (Document 5).

5. Graduate Attire

5.1 Attire and Academic Gown:

5.1.1 Male graduates: Wear black **long trousers,** modest and suitable for the ceremony, and a Raj pattern collar shirt with the faculty/college/program insignia.

5.1.2 Female graduates: Wear the student uniform, which includes **a black skirt that covers the knees but not longer than the ankles,** and a white short-sleeved shirt with university buttons and a properly fastened collar. For long-sleeved shirts as part of

the female Muslim student uniform, replace the metal cuff buttons with white fabric or plastic buttons, and wear a black hijab before putting on the cap.

5.1.3 Graduates who are government officials

- Civil servants: Wear the full-dress white uniform, with female graduates wearing the academic cap and male graduates holding the academic cap with the left hand.

- Police and military officers: Please wear the uniform as specified by your respective agency. If gloves, sabers, and cords are required, please bring them along. Female graduates who are required to bow according to regulations should not wear a cap. A rehearsal will be arranged for the graduates to practice holding the saber while receiving the degree at an appropriate time.

5.1.4 Wear the academic gown over the uniform in Sections 5.1.1–5.1.3 :

- **5.1.4.1** Drape the hood with the faculty/field color.

- 5.1.4.2 Pin the insignia at the center of the right-hand side sash.

<u>- 5.1.4.3 Male graduates</u>: Hold the cap with the left hand at all times during the ceremony, keeping the brim parallel to the ground and the cap's angle in the crook of the arm. Wear the cap after returning to your seat, with the tassel on the left side.

- <u>5.1.4.4 Female graduates</u>: Wear the cap at all times during the **ceremony** with the tassel on the right side. After returning to your seat, move the tassel to the left.

- 5.1.4.5 After the graduates recite the oath, the leader will signal to move the tassel to the right simultaneously, symbolizing full graduate status.

5.2 Stockings, Socks, and Shoes:

5.2.1 Male graduates: Wear black long socks and black leather shoes, plain with no metal parts or decorations.

5.2.2 Female graduates: Wear plain flesh-colored full stockings and black court shoes, fully enclosed, plain with no decorations or patterns. Sandals and high-heeled shoes are prohibited.

5.3 Hair:

5.3.1 Male graduates: Keep hair and color modest and suitable for the ceremony. If necessary, trim mustaches and beards neatly.

5.3.2 Female graduates: Keep hair and color modest and suitable for the ceremony and wear the cap with the brim parallel to the ground. No hair accessories are allowed.

5.4 Jewelry: No body adornments, including necklaces, rings, watches, wristbands, earrings, brooches, or flower pins on the gown. No flower garlands on the head. Sunglasses are not allowed (prescription glasses are allowed). **Refrain from using perfumes.**

5.5 Nails: Graduates must trim their nails short, not apply nail polish, or decorate their nails.

5.6 The determination of the appropriateness and correctness of the graduates' attire is at the discretion of the Chairperson of the Ceremony Subcommittee or their designated representative. If any inappropriate attire or unreasonable issues are found and not rectified, the ceremony may be suspended.

6. Procedures for Receiving the Degree

6.1 Walking

- 6.1.1 When marching up to the stage, graduates should maintain appropriate spacing between each other and avoid deviating from the line.

- 6.1.2 When you see <u>the marked points on the stage</u>, step on each point and proceed with the steps as specified in 6.5.2.

- 6.1.3 When walking down from the stage, graduates should maintain appropriate spacing between each other until they reach their seats.

6.2 Standing Up, Sitting Down, and Marching in Line

- 6.2.1 When standing up to receive the degree, graduates should follow the signal from the line coordinator. **Stand up together softly**, making minimal noise, <u>pay respect in</u> <u>unison</u>, turn left, and march out of the seat.

- 6.2.2 After receiving the degree and descending from the stage, walk back to your original seat, pay respect, and sit down. Place the degree on your lap.

6.3 Paying Respect

- 6.3.1 Male graduates should stand straight, with feet together, hands at the sides, and bow the head slightly.

- 6.3.2 Female graduates should step the left foot back slightly to the right, bend the knees gracefully, stand straight, and bow the head slightly. For quickness, after stepping the left foot and bending, step the left foot out first followed by the right foot towards the marked point and bring the left foot back in line - following the rhythm: left, right, together.

Female graduates in civil servant uniforms should perform the traditional "Thaworn Sai Bua" respect, while those in military or police uniforms should follow their respective regulations.

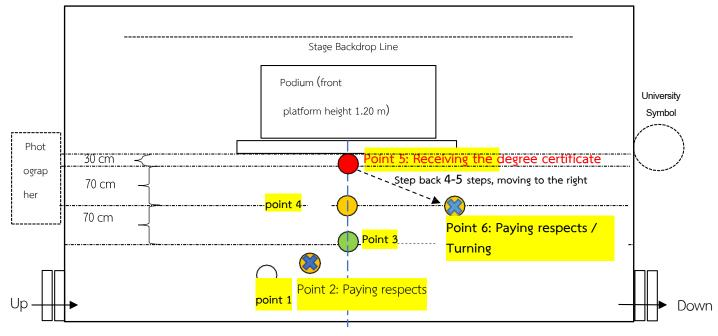
- 6.3.3 Respect should be paid at two points on the stage as indicated in the layout.

6.4 Receiving and Holding the Degree

Raise the right hand, palm perpendicular to the degree (fingers together and not tense), slightly lift the wrist before sliding the palm to grasp the degree. Use the thumb to hold the top of the degree, gently pull it out and hold it against the chest while stepping back.

6.5 Receiving the Degree

Stage layout and positions for receiving the degree certificate for the academic year 2022 and 2023



- 6.5.1 The rate for receiving degrees is set at approximately 38-40 graduates per

minute.

- 6.5.2 Refer to the stage diagram: Graduates should walk onto the stage in a continuous line, maintaining an appropriate distance. There is no need to step in rhythm, but when you see the marked spot on the stage, step on it and continue moving in the sequence: left, right, left, from point 1 to point 6 as follows:

<u>Female graduates</u> who need to perform the "S \bar{a} i B \bar{u} a" (slight bow) (The bow does not need to be deep, and there is no need to clasp your hands):

• From point 1, step left, right, and then slightly bow by bending the left knee at point 2 (count: left, right, bow). Then, continue stepping with the left foot to point 3 in the rhythm of left, right, together.

• From point 3, step left, right, together to point 4 without pausing.

• From point 4 to point 5, step left, right, and as you bring your left foot together, raise your hand to receive the degree certificate (count: left, right, together + raise the right hand to receive). Roll your hand to hold the certificate close to your chest, then step back together toward your right. Take about 4 to 5 steps back, perform a slight bow at point 6, and turn right to walk off the stage while holding the degree certificate close to your chest. <u>Male graduates or graduates</u> who need to bow (slight bow of the head, not too deep, for a quick movement):

• From point 1, step left, right, together, and bow at point 2 (count: left, right, together). Then, continue stepping with the left foot to point 3 in the rhythm of left, right, together.

• From point 3, step left, right, together to point 4 without pausing.

• From point 4 to point 5, step left, right, and as you bring your feet together, raise your hand to receive the degree certificate (count: left, right, together + raise the right hand to receive). Roll your hand to hold the certificate close to your chest, then step back together toward your right. Take about 4 to 5 steps back, bow at **point 6**, and turn right to walk off the stage while holding the degree certificate close to your chest.

6.5.3 **Point 5** is the point where you receive the degree certificate. Graduates should step forward until they are almost touching the platform. Slightly bend your arm when raising it to receive the degree certificate to avoid touching the platform.

6.5.4 The first graduate in each group should lead the line along the marked points without stepping in rhythm. They should wait at **point 4**, and when their name is called, they should step forward to receive the degree certificate at point 5.

6.5.6 The first graduate of each program following another program should, after bowing at point 2, move to stand by at **point 4.** When their name is called, they should step forward to receive the degree certificate at **point 5.**

Important Notes

- 1. For efficiency and a neat appearance, all graduates are requested to move with strength and agility.
- 2. When extending your hand to receive the degree certificate, graduates should time their movement carefully without pausing or touching the platform. There is no need to fully extend your arm, but be cautious of any swinging motion that could cause the certificate to fall from the royal hand.

Table 1

Schedule for the Degree Conferral Ceremony

For Wednesday, September 18 to Saturday, September 21, 2024

(Ceremony Day/Actual Receiving Day)

Note: Each faculty will schedule the time for graduates to assemble at the Convention Hall.

Time	Schedule				
09:30 AM	Faculty members check the list of graduates				
10:00 AM	Faculty members submit the list of graduates; graduates march to their seats				
11:00 AM	Graduates are seated				
12:30 PM	Scheduled royal arrival				
04:00 PM	Approximate end of the degree conferral ceremony				
The line	The lineup order and procedures for entering the seats are the same as the rehearsal day.				

Table 2

Steps for Receiving the Degree

Steps for Receiving the Degree

1. Graduates line up according to their names and verify the list (refer to the schedule in Table 1 and the layout).

2. March into the convention hall:

2.1 Verify the list again by clearly stating your full name at the verification point.

2.2 Pass through the weapon and prohibited items check, temperature screening, hand sanitizing station, and mask change (this step is only for the degree conferral day). In case the weapon detector sounds or the body temperature exceeds the limit, staff will separate the graduate for further inspection or body search. The next graduate in line should hold a sign indicating one seat gap.

Note: D During list verification, staff may need to touch or search graduates (female staff for female graduates).

3. Graduates proceed to their designated seats in the convention hall and conference hall. Graduates must sit in their assigned seats only and are not allowed to change seats on their own. 4. Remain seated while waiting for the royal arrival. Permission to use the restroom will be given periodically, or if there is a sudden illness, notify the subcommittee in the ceremony area.

5. March up to the stage to receive the degree according to the order.

6. March back to the seat and sit quietly with the degree placed on the lap. Male graduates wear their caps, and female graduates move the tassel to the left.

7. When the representative of the graduates steps out after the last graduate receives the degree, all graduates should stand up, recite the pledge following the representative, and move the tassel when instructed by the representative.

8. The ceremony ends, but graduates must remain seated until the royal departure.

Table 3

Order of Degree Conferral and Award Presentation

September 18, 2024	September 19, 2024	September 20, 2024	September 21, 2024
Session 1	Session 1	Session 1	Session 1
Honorary Degrees	Honorary Degrees	Honorary Degrees	Honorary Degrees
Outstanding Teachers	Outstanding Teachers	Outstanding Teachers	Outstanding Teachers
<u>Graduate School</u>	Songkhla Nakarin	Songkhla Nakarin	Songkhla Nakarin
	Memorial Award	Memorial Award	Memorial Award
Medicine	<u>Graduate School</u>	<u>Graduate School</u>	<u>Graduate School</u>
Natural Resources	Environmental	Science (Hat Yai)	Humanities and Social
	Management		Sciences
Dentistry	Agro-Industry	Science and Industrial	Islamic Studies
Data Science	Nursing	Technology	Education
Engineering	Management Sciences	Technology and	Commerce and
		Environment	Management
Pharmacy	Economics	Science and	Bachelor's Degrees
		Technology	
Liberal Arts	Thai Traditional	Agricultural Innovation	Islamic Studies
	Medicine	and Fisheries	

Bachelor's Degrees	Public Policy Institute	College of Computer Science	Fine and Applied Art
Medicine	Bachelor's Degrees	Liberal Arts and Management Science	Communication Sciences
Engineering - Session 1	Management Sciences - Session 1	Services and Tourism	Architecture
Session 2	Session 2	International Studies	Education - Session 1
Engineering - Session 2 (Phuket)	Management Sciences - Session 2	Bachelor's Degrees	ช่วงที่ 2
International College	Law	Science and Technol	Education - Session 2
Pharmacy	Medical Technology	Agricultural Innovation and Fisheries	Humanities and Social Sciences
Session 3	Session 3	International College (Surat Thani)	Commerce and Management - Session
Liberal Arts	Agro-Industry	Liberal Arts and	1
Veterinary Medicine	Nursing	Management Science - Session 1	Session 3
Natural Resources	Thai Traditional Medicine	Session 2	Commerce and Management - Session
Dentistry	Economics	Liberal Arts and Management Science - Session 2	2 Political Science
		Science and Industrial Technology	Nursing (Pattani)
		Science - Session 1	
		Session 3	
		Science - Session 2	
		Services and Tourism	
		International Studies	
		College of Computer	
		Science	
		Technology and Environment	

Document 4

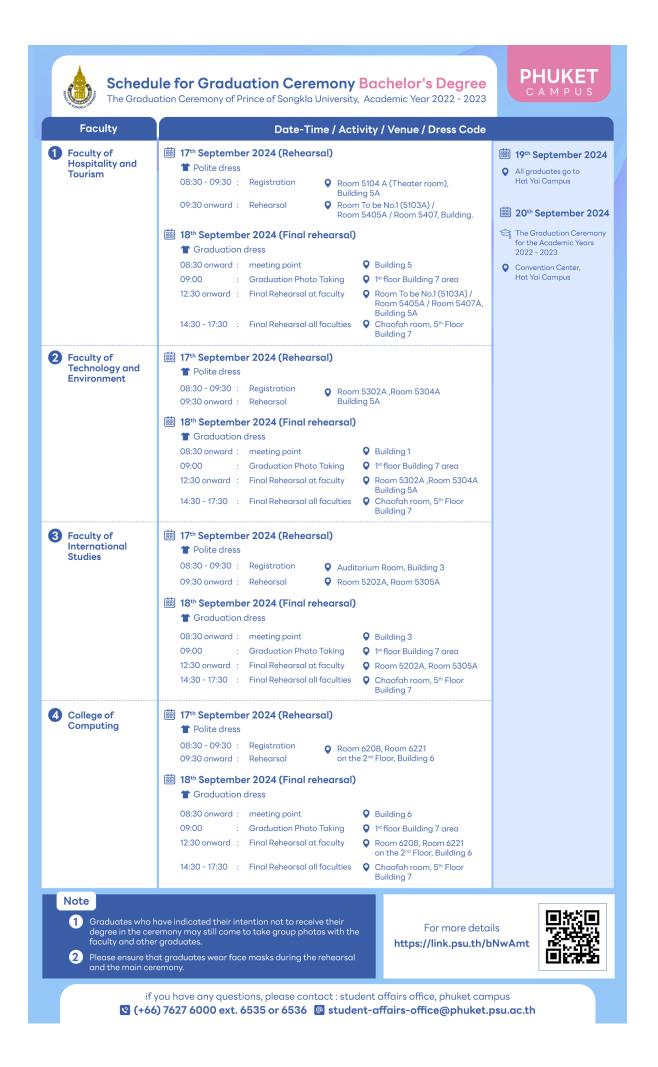
Faculty	Do		
 Faculty of Natural Resources Faculty of Dentistry Graduate school (Data Science) Faculty of Medicine Faculty of Pharmaceutical Sciences Faculty of Engineering Faculty of Liberal Arts 	 i6th September 2024 (Rehearsal) ♀ Conference Hall Convention Center, Hat Yai Campus 09:00 - 10:30 : Registration 12:30 - 16:30 : Rehearsal 	 17th September 2024 (Final Rehearsal) Convention Center, Hat Yai Campus 08:30 - 12:00 : Final Rehearsal 	 18th September 2024 The Graduation Ceremony for the Academic Years 2022 - 2023 Convention Center, Hat Yai Campus
 Faculty of Environmental Management Faculty of Traditional Thai Medicine Faculty of Nursing Faculty of Management Sciences Faculty of Economics Public Policy Institute Faculty of Agro-Industry 	 Béth September 2024 (Rehearsal) Conference Hall Convention Center, Hat Yai Campus 09:00 - 10:30 : Registration 12:30 - 16:30 : Rehearsal 	 17th September 2024 (Final Rehearsal) Convention Center, Hat Yai Campus 13:00 - 16:00 : Final Rehearsal 	 19th September 2024 The Graduation Ceremony for the Academic Years 2022 - 2023 Convention Center, Hat Yai Campus
 Faculty of Science and Technology (Pattani campus) Phuket campus Surat Thani campus Trang campus Pattani campsu (except Faculty of Science 	 19th September 2024 08:00 - 09:00 : Registration 09:00 - 11:30 : Rehearsal 13:00 - 16:00 : Final Rehearsal 13:00 - 16:00 : Final Rehearsal 20th September 2024 Room BSc.4, Basic Science Lee Faculty of Science, Hat Yai car 		 20th September 2024 The Graduation Ceremony for the Academic Years 2022 - 2023 Convention Center, Hat Yai Campus 21st September 2024 The Graduation Ceremony for the Academic Years

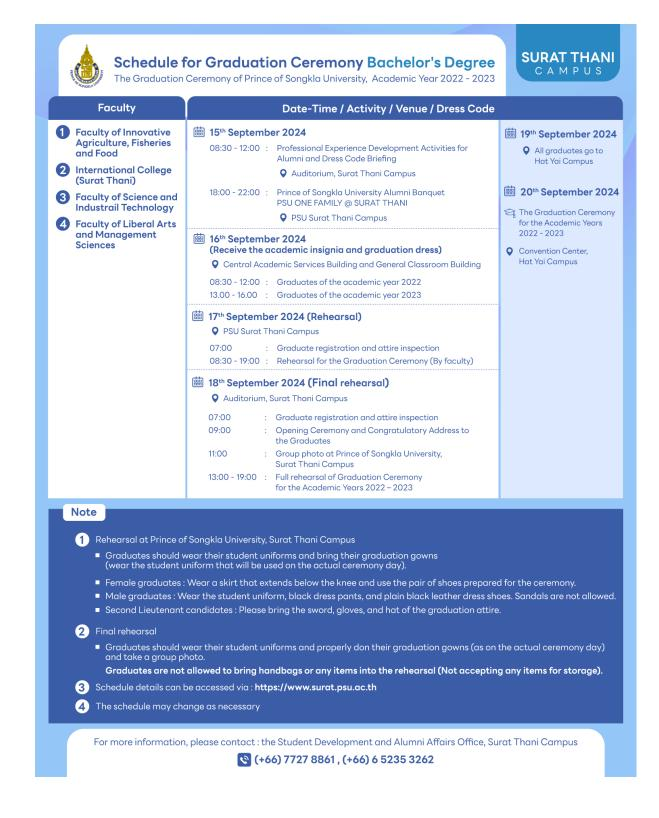
Schedule for Graduation Ceremony Bachelor's Degree The Graduation Ceremony of Prince of Songkla University, Academic Year 2022 - 2023

HAT YAI CAMPUS

	Faculty	Date-Time / Activity / Venue		
1	Faculty of Natural Resources	🖮 16 th September 2024 (Rehearsal)	i	17 th September 2024 (Rehearsal in the morning
		08:30 onward : Registration / Rehearsal Q Faculty of Natural Resources	Ø	08:30 - 12:00
2	Faculty of Dentistry	📾 16 th September 2024 (Rehearsal)	Q	Convention Center,
		08:30 onward : Registration / Rehearsal Q Grand Conference Room, 7 th Floor, Building 3, Faculty of Dentistry		Hat Yai Campus
2	Faculty of Medicine	🖮 16 th September 2024 (Rehearsal)	曲	18 th September 202
	racardy of Producine	08:00 onward : Registration / Rehearsal	9	The Graduation Ceremon
		14 th Floor, Songklanagarind Hospital		for the Academic Years 2022 - 2023
4	Faculty of	🗰 16th September 2024 (Rehearsal)	•	Convention Center,
	Pharmaceutical Sciences	08:30 onward : Registration / Rehearsal Faculty of Pharmaceutical Sciences		Hat Yai Campus
		· · · · · · · · · · · · · · · · · · ·		
5	International College (Hat Yai)	Ident September 2024 (Rehearsal) 08:30 onward : Registration / Rehearsal Q8:30 onward : Registration / Rehearsal		
		(LRC) Building, International College		
6	Faculty of	📾 16 th September 2024 (Rehearsal)		
	Engineering (Hat Yai & Phuket)	08:00 onward : Registration / Rehearsal Q Faculty of Engineering		
•				
	Faculty of Liberal Arts	16th September 2024 (Rehearsal) 08:00 onward : Registration / Rehearsal Q:00 onward : Registration / Rehearsal		
		Faculty of Liberal Arts Building		
8	Faculty of	👜 16 th September 2024 (Rehearsal)		
	Veterinary Science	08:30 onward : Registration / Rehearsal Q Conference Room 1, 3 rd Floor,		
		Faculty of Veterinary Science		
9	Faculty of Traditional	🖮 16 th September 2024 (Rehearsal)	▦	17 th September 202 (Rehearsal in the afterno
	Thai Medicine	08:30 onward : Registration / Rehearsal Q Room TTM701, Health Sciences and Natural Resources Building	Ø	13.00 - 16.00 u.
		Faculty of Traditional Thai Medicine	Q	Convention Center,
0	Faculty of Medical Technology	🕮 16 th September 2024 (Rehearsal)		Hat Yai Campus
	loonnology	08:30 onward : Registration / Rehearsal		
		Faculty of Medical Technology		19 th September 202
1	Faculty of Law	🖮 16 th September 2024 (Rehearsal)	q	The Graduation Ceremon for the Academic Years
		08:00 - 09:00 : Registration Obk Kaew Plaza, 1* Floor, Faculty of Law	0	2022 - 2023 Convention Center,
		09:00 onward : Rehearsal Q Room REG 401, PSU General Classroom Building / Dok Kaew Plaza	•	Hat Yai Campus
2	Faculty of	🕮 16 th September 2024 (Rehearsal)		
	Nursing (Hat Yai)	08:30 onward : Registration Q Duang Wadi Sangkhobol Plaza, Building 3		
		Rehearsal Q Room 3311, Building 3, Faculty of Nursing		
	Faculty of	📾 16 th September 2024 (Rehearsal)		
9	Management	08:00 onward : Registration / Rehearsal Q Lower Plaza, Classroom Building 2,		
	Sciences	Faculty of Management Sciences		
4	Faculty of	🕮 16 th September 2024 (Rehearsal)		
	Economics	08:30 onward : Registration / Rehearsal Recome EC201 / EC202,		
		Faculty of Economics		
5	Faculty of Agro-Industry	📾 16 th September 2024 (Rehearsal)		
	Agro-muustry	08:30 onward : Registration / Rehearsal Q Multipurpose Plaza, Faculty of Agro-Industry		
8	Faculty of Science	👼 18 th September 2024 (Rehearsal)	曲	19 th September 202
9	radiary or ocience	08:00 - 09:00 : Registration		(Rehearsal)
		09:00 - 09:00 : Registration Q Room BSc.2, BSc.3, BSc.4		08:30 - 12:00
			Ŷ	Room BSc.4, Faculty of Science
				Hat Yai Campus
				20 th September 202
			q	The Graduation Ceremon for the Academic Years
				2022 - 2023
			•	Convention Center, Hat Yai Campus
		If you have any questions, please contact your respective faculty (for minor rehearsals)		

	Faculty	Date-Time / Activity / Venue / Da	ress Code
	Faculty of Science and Technology	 Bth September 2024 (Rehearsal) Morning (Polite dress) Conference Room, 4th Floor, Building Afternoon (Graduation dress) 09:00 onward : Registration / Rehearsal 19th September 2024 (Final rehearsal) Graduation dress The venue will be announced later (Time to be announced later): Main rehearsal / Group photo 	a 51C
2	Faculty of Nursing (Pattani)	 identified and the second seco	 20th September 2024 (Final Rehearsal) Graduation dress 07:00 - 12:00 : Final Reheat
	Faculty of Humanities and Social Sciences	 18th September 2024 (Rehearsal) Polite dress Chookiat Piticharoenkij Auditorium (Office of the President, Pattani) 07:30 - 16:00 : Registration / Rehearsal 19th September 2024 (Rehearsal) Graduation dress Chookiat Piticharoenkij Auditorium (Office of the President, Pattani) 06:30 - 12:00 : Rehearsal / Group photo 	 Area under the Faculty of Communication Sciences building 20th September 2024 12:00 onward All graduates go to Hat Yai Campus
•	Faculty of Political Science	 18th September 2024 (Rehearsal) Polite dress Sri Wangsa Auditorium, 3rd Floor, Faculty of Political Science 08:00 - 16:30 : Registration / Rehearsal 19th September 2024 (Rehearsal) Graduation dress Sri Wangsa Auditorium, 3rd Floor, Faculty of Political Science 07:00 - 14:00 : Rehearsal / Group photo 	 21** September 2024 The Graduation Ceremony for the Academic Years 2022 - 2023 Convention Center, Hat Yai Campus
	Faculty of Communication Sciences	 ighth September 2024 (Rehearsal) Polite dress / Graduation dress 0 Conference Room 66B200, Faculty of Communication Sciences 08:00 - 16:30 : Registration / Rehearsal 	
3	Faculty of Islamic Sciences	 I9th September 2024 (Rehearsal) Polite dress / O An-Nawawi Conference Hall, 4th floor, Graduation dress Faculty of Islamic Sciences 08:00 - 16:30 : Registration / Rehearsal 	
_	Faculty of Education	 Bth September 2024 (Rehearsal) Polite dress Building 49, 4th Floor, Prince of Songkla University Demonstration Sc 08:00 - 16:30 : Registration / Rehearsal 19th September 2024 (Rehearsal) Graduation dress Area around Building 10, Faculty of Education 07:00 - 15:30 : Group photo / Rehearsal 	
	Faculty of Fine and Applied Arts	 iiii 19th September 2024 (Rehearsal) iiiiiiiiiiiiiiiiiiiiiiiiiiiiiiii	
(Guidelines for G	raduates	
•	Female graduate Wear no higher than 2 inches non-patterned stocking (It is advisable to wear s Male graduate Wear bi for the ceremony, and er Graduates must fill out t academic badge.	s should dress in accordance with the student uniform regulations as follows a black skirt that is knee-length but not longer than the ankles. Choose plain, unemt and not excessively pointed. It is recommended to use the pair of shoes prepared for s, tackings and use shoe protectors starting from the first day of rehearsal) ack dress pants and black leather, closed-toe shoes without metal embellishments. I nsure to shave your beard and mustache neatly. heir employment status information on the website https://job.psu.ac.th to use as do s that graduates should prepare include a 2-inch safety pin, black hairpins, adhes	the ceremony. Additionally, wear skin-tone, . is recommended to use the pair of shoes prepar cumentation for reporting and receiving their
	rehearsal day and th	ibited from wearing any kind of jewelry on both the combined schedule	the graduate registration and additional rehearsal Iink.psu.th/dR89hb





Faculty	Date-Time / Activity / Venue / Dress Co	de
 Faculty of Commerce and Management Faculty of Architecture 	 I7th September 2024 (Rehearsal) Conference Center, Trang Campus 09:00 - 16:00 : - Registration and receive academic Insignia Graduates receive academic gowns 	 20th September 20 All graduates go to Hat Yai Campus
Architecture	 I8th September 2024 (Rehearsal) Student uniform Conference Center, Trang Campus 09:00 - 10:30 : Watch Guidelines for Receiving the Graduation Certificate Video 10:45 : Light refreshments 10:45 - 12:00 : Rehearsal according to the designated subgroups 12.00 - 13.00 : Lunch 13.00 - 14.30 : - Check hair color, nails, and shoes - Rehearsal according to the designated subgroups 14.30 - 15.00 : Light refreshments 15.00 - 17.30 : Rehearsal T.30 - 18.00 : Attend an overview briefing Student uniform / Graduation dress Conference Center, Trang Campus 08:00 - 09:00: Registration 09:00 - 09:30 : The executive congratulated the graduates 09:30 - 12:00 : Final rehearsal 12:00 - 13:30 : Relationship-building activities 13:30 - 14:30 : Graduation Photo Taking 	 21** September 20 The Graduation Cerema for the Academic Years 2022 - 2023 Convention Center, Hat Yai Campus
 Female graduates should without metal embellishme for the ceremony day and the should we to use the dress should be dress should		le to use the pumps prepared etal decorations. It is advisab hairpins,

Document 5

